General information about company								
Scrip code	531613							
NSE Symbol								
MSEI Symbol								
ISIN	INE100C01024							
Name of the company	MEYER APPAREL LIMITED							
Whether company is SME	No							
Class of Security	Equity Shares							
Type of report	Quarterly							
Quarter Ended / Half year ended/Date of Report (For Prelisting / Allotment)	30-09-2022							
Date of allotment / extinguishment (in case Capital Restructuring selected) / Listing Date								
Shareholding pattern filed under	Regulation 31 (1) (b)							
Whether the listed entity is Public Sector Undertaking (PSU)?	No							

	Declaration											
Sr. No.	Particular	Yes/No	Promoter and Promoter Group	Public shareholder	Non Promoter- Non Public							
1	Whether the Listed Entity has issued any partly paid up shares?	No	No	No	No							
2	Whether the Listed Entity has issued any Convertible Securities ?	No	No	No	No							
3	Whether the Listed Entity has issued any Warrants ?	No	No	No	No							
4	Whether the Listed Entity has any shares against which depository receipts are issued?	No	No	No	No							
5	Whether the Listed Entity has any shares in locked-in?	No	No	No	No							
6	Whether any shares held by promoters are pledge or otherwise encumbered?	No	No									
7	Whether company has equity shares with differential voting rights?	No	No	No	No							
8	Whether the listed entity has any significant beneficial owner?	No										

Table VI - Statement showing foreign ownership limits										
Particular	Approved limits (%)	Limits utilized (%)								
As on shareholding date	0	0								
As on the end of previous 1st quarter	0	0								
As on the end of previous 2nd quarter	0	0								
As on the end of previous 3rd quarter	0	0								
As on the end of previous 4th quarter	0	0								

				Table I	- Summa	ry Statement I	holding of sp	ecified securities				
		Category of	Nos. Of	No. of fully	No. Of Partly	No. Of shares	Total nos.	Shareholding as a % of total no. of shares	Number of of securitie		Rights held	in each class
	Category shareholder	older shareholders	paid up equity shares	paid-up equity	Depository	shares held (VII) = (IV)+ (V)+ (VI)	(calculated as per SCRR, 1957) (VIII) As a % of (A+B+C2)	No of Votin	ng (XIV) Rights	Total as a	
		(11)		held (IV) shares held (V)				Class eg: X	Class eg:y	Total	% of (A+B+C)	


n

ass a

(A)	Promoter & Promoter Group	7	59822100		59822100	74.32	59822100	59822100	74.32
(B)	Public	6690	20675700		20675700	25.68	20675700	20675700	25.68
(C)	Non Promoter- Non Public								
(C1)	Shares underlying DRs								
(C2)	Shares held by Employee Trusts								
	Total	6697	80497800		80497800	100	80497800	80497800	100

			Table	I - Summary	Statement hol	ding	of spec	ified	securiti	es								
Category	Category of shareholder		Shares Underlying Outstanding	Shares Underlying Outstanding	Shares Underlying Outstanding	Shares Underlying Outstanding	Shares Underlying Outstanding convertible	No. of Shares Underlying	No. Of Shares Underlying Outstanding	Shareholding , as a % assuming full conversion of convertible securities (as a	Loci	nber of ced in es (XII)	Shar pled othe	ged or rwise imbered	Number of equity shares	Sub-cates	gorization o	of shares
(I)	(II)		Outstanding Warrants (Xi)	convertible securities and No. Of Warrants (Xi) (a) securities (as a percentage of diluted share capital) (XI)= (VII)+(X) As a % of (a) Sh he	As a % of total Shares held (b)	No. (a)	As a % of total Shares held (b)	held in dematerialized form (XIV)	Sub- category (i)	Sub- category (ii)	Sub- categor (iii)							
(A)	Promoter & Promoter Group				74.32					52002300								
(B)	Public				25.68					19775243	0	0	0					
(C)	Non Promoter- Non Public																	
(C1)	Shares underlying DRs																	
(C2)	Shares held by Employee Trusts																	
	Total				100					71777543	0	0	0					

	Table	II - Stateme	nt showing s	shareholo	ding pattern	of the Pron	noter and Promote	er Group				
			No. of fully	No. Of	No. Of shares	Total nos. shares held (VII) =	Shareholding as a % of total no. of shares (calculated as per SCRR, 1957)	Number of Voting Rights held in each class of securities (IX)				
Sr.	Category & Name of the	shareholders	No. of fully paid up equity shares	Partly paid-up equity	underlying Depository			No of Votir	ng (XIV)) Rights	Total as a % of	
	Shareholders (I)	(III)	held (IV)	shares held (V)	Receipts (VI)	(IV)+(V)+ (VI)	(VIII) As a % of (A+B+C2)	Class eg: X	Class eg:y	Total	Total Voting rights	
А	Table II - Statemen	t showing share	holding pattern	of the Prop	moter and Promo	oter Group	•				•	
(1)	Indian											
(d)	Any Other (specify)	1	8889000			8889000	11.04	8889000		8889000	11.04	



es


as f g

Sub-Total (A)(1)		1	8889000			8889000	11.04	8889000		8889000	11.04
(2)	Foreign	1	1	1	1	1		1	1	1	I
(a)	Individuals (NonResident Individuals/ Foreign Individuals)	3	1963300			1963300	2.44	1963300		1963300	2.44
(e)	Any Other (specify)	3	48969800			48969800	60.83	48969800		48969800	60.83
Sub-Total (A)(2)		6	50933100			50933100	63.27	50933100		50933100	63.27
Total Shareholding of Promoter and Promoter Group (A)=(A)(1)+(A) (2)		7	59822100			59822100	74.32	59822100		59822100	74.32
В	Table III - Statemer	nt showing shar	eholding patter	n of the Pul	olic shareholder						
(1)	Institutions (Dome	stic)			•						
(a)	Mutual Funds	1	20400			20400	0.03	20400		20400	0.03
(d)	Banks	1	200000			200000	0.25	200000		200000	0.25
(e)	Insurance Companies	1	129730			129730	0.16	129730		129730	0.16
Sub-Total (B)(1)		3	350130			350130	0.43	350130		350130	0.43
(2)	Institutions (Foreig	n)									
(3)	Central Governmen	nt / State Govern	nment(s)								
(4)	Non-institutions										
(g)	Resident Individuals holding nominal share capital up to Rs. 2 lakhs	6317	10080558			10080558	12.52	10080558		10080558	12.52
(h)	Resident Individuals holding nominal share capital in excess of Rs. 2 lakhs	20	2843619			2843619	3.53	2843619		2843619	3.53
(i)	Non Resident Indians (NRIs)	43	2448639			2448639	3.04	2448639		2448639	3.04
(1)	Bodies Corporate	79	1281618			1281618	1.59	1281618		1281618	1.59
(m)	Any Other (specify)	228	3671136			3671136	4.56	3671136		3671136	4.56
Sub-Total (B)(4)		6687	20325570			20325570	25.25	20325570		20325570	25.25
Total Public Shareholding (B)=(B)(1)+(B) (2)+(B)(3)+(B) (4)		6690	20675700			20675700	25.68	20675700		20675700	25.68
С	Table IV - Stateme	nt showing shar	eholding patter	n of the No	n Promoter- Nor	n Public shareh	older				
Total (A+B+C2)		6697	80497800			80497800	100	80497800		80497800	100
Total (A+B+C)		6697	80497800			80497800	100	80497800		80497800	100

 Table II - Statement showing shareholding pattern of the Promoter and Promoter Group




	-			-	-							
Sr.	No. Of Shares Underlying	No. of Shares Underlying	No. Of Shares Underlying Outstanding convertible	Shareholding, as a % assuming full conversion of convertible securities (as a	Locl	nber of ked in es (XII)	Number of Shares pledged or otherwise encumbered (XIII)		Number of equity shares held in	Sub-categorization of shares		
	Outstanding convertible securities (X)	Outstanding Warrants (Xi)	securities and No. Of Warrants (Xi) (a)	percentage of diluted share capital) (XI)= (VII)+(X) As a % of (A+B+C2)	No. (a)	As a % of total Shares held (b)	No. (a)	As a % of total Shares held (b)	dematerialized form (XIV)	Sub- category (i)	Sub- category (ii)	Sub- category (iii)
А	Table II - State	ement showing s	shareholding patt	tern of the Promoter	and P	romoter (Group					
(1)	Indian	_	_									
(d)				11.04					8889000			
Sub-Total (A) (1)				11.04					8889000			
(2)	Foreign											
(a)				2.44					1963300			
(e)				60.83					41150000			
Sub-Total (A) (2)				63.27					43113300			
Total Shareholding of Promoter and Promoter Group (A)=(A) (1)+(A)(2)				74.32					52002300			
В	Table III - Stat	ement showing	shareholding pat	ttern of the Public sh	areho	lder						
(1)	Institutions (D	omestic)										
(a)				0.03					0	0	0	0
(d)				0.25					0	0	0	0
(e)				0.16					129730	0	0	0
Sub-Total (B) (1)				0.43					129730	0	0	0
(2)	Institutions (Fo	oreign)										
(3)	Central Govern	nment / State G	overnment(s)									
(4)	Non-institution	ns			•							
(g)				12.52					9722401	0	0	0
(h)				3.53					2843619	0	0	0
(i)				3.04					2148639	0	0	0
(1)				1.59					1259718	0	0	0
(m)				4.56					3671136	0	0	0
Sub-Total (B) (4)				25.25					19645513	0	0	0
Total Public Shareholding (B)=(B)(1)+ (B)(2)+(B)(3)+ (B)(4)				25.68					19775243	0	0	0
С	Table IV - Stat	ement showing	shareholding par	ttern of the Non Pror	noter	Non Pul	olic sh	areholder				
Total (100					71777543			



Total (A+B+C)				100					71777543	
-------------------	--	--	--	-----	--	--	--	--	----------	--

	Any Other (specify)	
Searial No.	1	
Category	Bodies Corporate	Click here to go back
Name of the Shareholders (I)	TIL INVESTMENTS PRIVATE LIMITED	
PAN (II)	AABCT4024F	Total
No. of the Shareholders (I)	1	1
No. of fully paid up equity shares held (IV)	8889000	8889000
No. Of Partly paid- up equity shares held (V)		
No. Of shares underlying Depository Receipts (VI)		
Total nos. shares held (VII) = (IV)+ (V)+ (VI)	8889000	8889000
Shareholding as a % of total no. of shares (calculated as per SCRR, 1957) (VIII) As a % of (A+B+C2)	11.04	11.04
Number of Voting	Rights held in each class of securities (IX)	
Class eg: X	8889000	8889000
Class eg:y		
Total	8889000	8889000
Total as a % of Total Voting rights	11.04	11.04
No. Of Shares Underlying Outstanding convertible securities (X)		
No. of Shares Underlying Outstanding Warrants (Xi)		
No. Of Shares Underlying Outstanding convertible securities and No. Of Warrants (Xi) (a)		
Shareholding , as a % assuming full conversion of convertible securities (as a percentage of diluted share	11.04	11.04




capital) (XI)= (VII)+(X) As a % of (A+B+C2)		-	
No. (a) Image: Constraint of the symbol	(VII)+(X) As a %		
As a % of total Shares held (b) Image: Shares pledged or otherwise encumbered (XIII) Number of Shares pledged or otherwise encumbered (XIII) Image: Shares pledged or otherwise encumbered (XIII) No. (a) Image: Shares held (b) As a % of total Shares held (b) Image: Shares held (b) Number of equity shares held in dematerialized form (XIV) 8889000 Reason for not providing PAN Image: Shares held (b)	Number of Locked	in shares (XII)	
Shares held (b) Image: spledged or otherwise encumbered (XIII) No. (a) Image: spledged or otherwise encumbered (XIII) No. (a) Image: spledged or otherwise encumbered (XIII) As a % of total Shares held (b) Image: spledged or otherwise encumbered (XIII) Number of equity shares held in dematerialized form (XIV) 8889000 Reason for not providing PAN Image: spledged or otherwise encumbered (XIII) Reason for not Image: spledged or otherwise encumbered (XIII)	No. (a)		
No. (a) Image: Constraint of the system			
As a % of total Shares held (b) Image: Constraint of the system of the	Number of Shares	pledged or otherwise encumbered (XIII)	
Shares held (b) Shares held (b) Number of equity shares held in dematerialized form (XIV) 8889000 8889000 8889000 Reason for not providing PAN Reason for not	No. (a)		
shares held in dematerialized form (XIV) 8889000 8889000 Reason for not providing PAN Reason for not			
Reason for not	shares held in dematerialized	8889000	8889000
	Reason for not prov	viding PAN	
providing PAN	Reason for not providing PAN		
Shareholder type Promoter Group	Shareholder type	Promoter Group	

Individuals (NonResident Individuals/ Foreign Individuals)				
Searial No.	1	2	3	
Name of the Shareholders (I)	GURMUKH SINGH THAKRAL	NARINDER KAUR	MANBEEN KAUR	Click here to go back
PAN (II)	AFCPT9904K	AFBPT1742C	AFBPT1741B	Total
No. of fully paid up equity shares held (IV)	1450000	360000	153300	1963300
No. Of Partly paid- up equity shares held (V)				
No. Of shares underlying Depository Receipts (VI)				
Total nos. shares held (VII) = (IV)+ (V)+ (VI)	1450000	360000	153300	1963300
Shareholding as a % of total no. of shares (calculated as per SCRR, 1957) (VIII) As a % of (A+B+C2)	1.8	0.45	0.19	2.44
Number of Voting Rights held in each class of securities (IX)				
Class eg: X	1450000	360000	153300	1963300
Class eg:y				
Total	1450000	360000	153300	1963300
Total as a % of Total Voting rights	1.8	0.45	0.19	2.44
No. Of Shares Underlying Outstanding convertible securities (X)				




No. of Shares Underlying Outstanding Warrants (Xi)				
No. Of Shares Underlying Outstanding convertible securities and No. Of Warrants (Xi) (a)				
Shareholding , as a % assuming full conversion of convertible securities (as a percentage of diluted share capital) (XI)= (VII)+(X) As a % of (A+B+C2)	1.8	0.45	0.19	2.44
Number of Locked	in shares (XII)			
No. (a)				
As a % of total Shares held (b)				
Number of Shares	pledged or otherwise encumbered (XIII)			
No. (a)				
As a % of total Shares held (b)				
Number of equity shares held in dematerialized form (XIV)	1450000	360000	153300	1963300
Reason for not providing PAN				
Reason for not providing PAN				
Shareholder type	Promoter	Promoter	Promoter	

Any Other (specify)				
Searial No.	1	2	3	
Category	Bodies Corporate	Bodies Corporate	Bodies Corporate	
Name of the Shareholders (I)	THAKRAL BROTHERS (PRIVATE) LIMITED	THAKRAL HOLDINGS (MAURITIUS) LIMITED	M/S VALENTINO FASHION GROUP S.P.A	Click here to go back
PAN (II)	AADCT6141R	AACCT5182F	ZZZZ9999Z	Total
No. of the Shareholders (I)	1	1	1	3
No. of fully paid up equity shares held (IV)	22800000	18350000	7819800	48969800
No. Of Partly paid- up equity shares held (V)				
No. Of shares underlying Depository Receipts (VI)				



Total nos. shares held (VII) = (IV)+ (V)+ (VI)	22800000	18350000	7819800	48969800
Shareholding as a % of total no. of shares (calculated as per SCRR, 1957) (VIII) As a % of (A+B+C2)	28.32	22.8	9.71	60.83
Number of Voting	Rights held in each class of securities (IX)			
Class eg: X	22800000	18350000	7819800	48969800
Class eg:y				
Total	22800000	18350000	7819800	48969800
Total as a % of Total Voting rights	28.32	22.8	9.71	60.83
No. Of Shares Underlying Outstanding convertible securities (X)				
No. of Shares Underlying Outstanding Warrants (Xi)				
No. Of Shares Underlying Outstanding convertible securities and No. Of Warrants (Xi) (a)				
Shareholding , as a % assuming full conversion of convertible securities (as a percentage of diluted share capital) (XI)= (VII)+(X) As a % of (A+B+C2)	28.32	22.8	9.71	60.83
Number of Locked	in shares (XII)		I	I
No. (a)				
As a % of total Shares held (b)				0
Number of Shares	pledged or otherwise encumbered (XIII)		•	
No. (a)				
As a % of total Shares held (b)				0
Number of equity shares held in dematerialized form (XIV)	22800000	18350000	0	41150000
Reason for not providing PAN				
Reason for not providing PAN			Textual Information(1)	
Shareholder type	Promoter Group	Promoter Group	Promoter Group	



	Text Block	
Т		M/S VALENTINO FASHION GROUP S.P.A. ITALY is a Technological promoter of the Company. We have mailed it to g to know its PAN, so we may comply our statutory compliances but till date we did not receive any response in this regard.

