General information about company					
Scrip code	531613				
NSE Symbol					
MSEI Symbol					
ISIN	INE100C01024				
Name of the company	Meyer Apparel Limited				
Whether company is SME	No				
Class of Security	Equity Shares				
Type of report	Quarterly				
Quarter Ended / Half year ended/Date of Report (For Prelisting / Allotment)	31-12-2020				
Date of allotment / extinguishment (in case Capital Restructuring selected) / Listing Date					
Shareholding pattern filed under	Regulation 31 (1) (b)				
Whether the listed entity is Public Sector Undertaking (PSU)?	No				

	Declaration										
Sr. No.	Particular	Yes/No	Promoter and Promoter Group	Public shareholder	Non Promoter- Non Public						
1	Whether the Listed Entity has issued any partly paid up shares?	No	No	No	No						
2	Whether the Listed Entity has issued any Convertible Securities ?	No	No	No	No						
3	Whether the Listed Entity has issued any Warrants ?	No	No	No	No						
4	Whether the Listed Entity has any shares against which depository receipts are issued?	No	No	No	No						
5	Whether the Listed Entity has any shares in locked-in?	No	No	No	No						
6	Whether any shares held by promoters are pledge or otherwise encumbered?	No	No								
7	Whether company has equity shares with differential voting rights?	No	No	No	No						
8	Whether the listed entity has any significant beneficial owner?	Yes									


	Table I - Summary Statement holding of specified securities											
	Category (I)	Category of shareholder	NOS. UI	No. of fully paid	No. Of Partly paid-up	Depository Receipts	shares held (VII) = (IV) + (V)+ (VI)	Shareholding as a % of total no. of shares (calculated as per SCRR, 1957) (VIII) As a % of (A+B+C2)	Number of Voting Rights held in each class of securities (IX)			
				up equity shares	equity shares				No of Voting (XI		7) Rights	Total as a
		(II)	(111)	held (IV)	held (V)				Class eg: X	Class eg:y	Total	% of (A+B+C)
	(A)	Promoter	7	59822100			59822100	74.32	59822100		59822100	74.32



	& Promoter Group								
(B)	Public	6535	20675700		20675700	25.68	20675700	20675700	25.68
(C)	Non Promoter- Non Public								
(C1)	Shares underlying DRs								
(C2)	Shares held by Employee Trusts								
	Total	6542	80497800		80497800	100	80497800	80497800	100

			Table	e I - Summ	ary Statemen	t holding of specified	secu	rities			
	Category of shareholder (II) (II) (II) (III) (IIII) (III) (IIII) (III) (III) (III) (III) (III) (IIII) (IIIII) (IIIII) (IIIII) (IIIII) (IIIII) (IIIII) (IIIIIII) (IIIIIIII	of	Shares Underlying	Shares Underlying	of No. Of Shares Shareholding , as a % Underlying assuming full shares Outstanding conversion of Locked		nber of ked in es (XII)	Num Shan pled othe encu (XII	Number of equity shares held in		
		No. Of Warrants (Xi)	as a percentage of diluted share capital) (XI)= (VII)+(X) As a % of (A+B+C2)	No. (a)	As a % of total Shares held (b)	No. (a)	As a % of total Shares held (b)	dematerialize form (XIV)			
	(A)	Promoter & Promoter Group				74.32					52002300
	(B)	Public				25.68					19775243
	(C)	Non Promoter- Non Public									
	(C1)	Shares underlying DRs									
	(C2)	Shares held by Employee Trusts									
		Total				100					71777543

r	Table II - Sta	tement sho	owing sha	rehold	ling patter	n of the	Promoter an	d Promoter Group
Sr.	Category &	Nos. Of	No. of	No.	No. Of	Total nos.	Shareholding	Number of Voting Rights held in each



s ed

ch

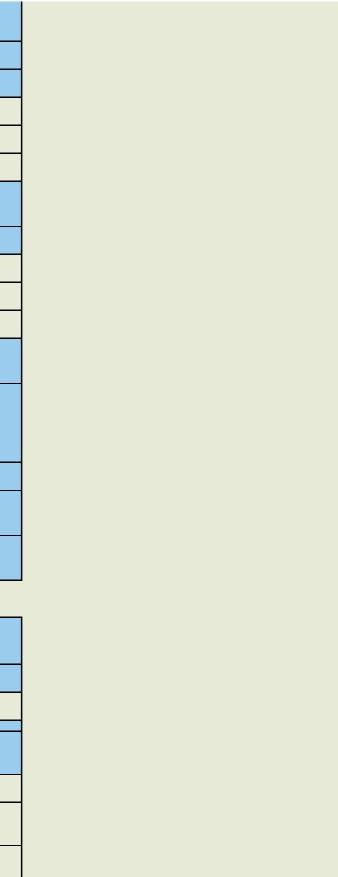
	Name of the	shareholders		Of	shares	shares		class of sec	urities (IX)	
	Shareholders (I)	(III)	up equity shares	Partly paid-	Depository	held (VII) =	no. of shares (calculated as	No of Votir	ng (XIV) Rights	Total
			held (IV)	up equity shares held (V)	Receipts (VI)	(IV)+ (V)+ (VI)	per SCRR, 1957) (VIII) As a % of (A+B+C2)	Class eg: X	Class eg:y	Total	as a % of Total Voting rights
А	Table II - Staten	nent showing s	hareholding	pattern o	f the Promote	er and Promo	oter Group				
(1)	Indian										r
(d)	Any Other (specify)	1	8889000			8889000	11.04	8889000		8889000	11.04
Sub-Total (A)(1)		1	8889000			8889000	11.04	8889000		8889000	11.04
(2)	Foreign	1		-				-	1	-	
(a)	Individuals (NonResident Individuals/ Foreign Individuals)	3	1963300			1963300	2.44	1963300		1963300	2.44
(e)	Any Other (specify)	3	48969800			48969800	60.83	48969800		48969800	60.83
Sub-Total (A)(2)		6	50933100			50933100	63.27	50933100		50933100	63.27
Total Shareholding of Promoter and Promoter Group (A)= (A)(1)+(A) (2)		7	59822100			59822100	74.32	59822100		59822100	74.32
В	Table III - State	ment showing	shareholding	g pattern o	of the Public	shareholder					
(1)	Institutions	-									-
(a)	Mutual Funds	1	20400			20400	0.03	20400		20400	0.03
(f)	Financial Institutions/ Banks	1	200000			200000	0.25	200000		200000	0.25
(g)	Insurance Companies	1	129730			129730	0.16	129730		129730	0.16
Sub-Total (B)(1)		3	350130			350130	0.43	350130		350130	0.43
(3)	Non-institutions	3									
(a(i))	Individuals - i.Individual shareholders holding nominal share capital up to Rs. 2 lakhs.	6157	10156055			10156055	12.62	10156055		10156055	12.62
(a(ii))	Individuals - ii. Individual shareholders	22	3000795			3000795	3.73	3000795		3000795	3.73

	holding nominal share capital in excess of Rs. 2 lakhs.									
(e)	Any Other (specify)	353	7168720			7168720	8.91	7168720	7168720	8.91
Sub-Total (B)(3)		6532	20325570			20325570	25.25	20325570	20325570	25.25
Total Public Shareholding (B)=(B)(1)+ (B)(2)+(B) (3)		6535	20675700			20675700	25.68	20675700	20675700	25.68
С	Table IV - State	ment showing	shareholding	pattern	of the Non Pr	omoter- Noi	n Public sharehol	lder		
Total (A+B+C2)		6542	80497800			80497800	100	80497800	80497800	100
Total (A+B+C)		6542	80497800			80497800	100	80497800	80497800	100


T	able II - Sta	tement show	ving shareholdi	ng pattern of the Promo	ter a	nd Pro	mot	er Gro	up			
Sr.	No. Of Shares Underlying Outstanding convertible securities (X)	No. of Shares Underlying	No. Of Shares Underlying Outstanding convertible	Shareholding , as a % assuming full conversion of convertible securities (as a	Loc	nber of ked in es (XII)	Shar pled othe	ged or rwise Imbered	Number of equity shares held in			
51.		Outstanding Warrants (Xi)	securities and No. Of Warrants (Xi) (a)	percentage of diluted share capital) (XI)= (VII)+(X) As a % of (A+B+C2)	No. (a)	As a % of total Shares held (b)	No. (a)	As a % of total Shares held (b)	dematerialized form (XIV)			
А	Table II - Stat	ble II - Statement showing shareholding pattern of the Promoter and Promoter Group										
(1)	Indian											
(d)				11.04					8889000			
Sub-Total (A) (1)				11.04					8889000			
(2)	Foreign		•	•			•					
(a)				2.44					1963300			
(e)				60.83					41150000			
Sub-Total (A) (2)				63.27					43113300			
Total Shareholding of Promoter and Promoter				74.32					52002300			

Group (A)= (A)(1)+(A)(2)										
В	Table III - Stat	tement showin	g shareholding patt	ern of the Public shareholder						
(1)	Institutions	itutions								
(a)				0.03					0	
(f)				0.25					0	
(g)				0.16					129730	
Sub-Total (B) (1)				0.43					129730	
(3)	Non-institution	ns								
(a(i))				12.62					9797898	
(a(ii))				3.73					3000795	
(e)				8.91					6846820	
Sub-Total (B) (3)				25.25					19645513	
Total Public Shareholding (B)=(B)(1)+ (B)(2)+(B)(3)				25.68					19775243	
С	Table IV - Star	tement showin	g shareholding patt	ern of the Non Promoter- Non	Publi	c shareho	older	_		
Total (A+B+C2)				100					71777543	
Total (A+B+C)				100					71777543	

	Any Other (specify)									
Searial No.	1									
Category	Bodies Corporate	Click here to go back								
Name of the Shareholders (I)	TIL Investments Pvt. Ltd.									
PAN (II)	AABCT4024F	Total								
No. of the Shareholders (I)	1	1								
No. of fully paid up equity shares held (IV)	8889000	8889000								
No. Of Partly paid- up equity shares held (V)										
No. Of shares underlying Depository Receipts (VI)										



Total nos. shares held (VII) = (IV)+ (V)+ (VI)	8889000	8889000
Shareholding as a % of total no. of shares (calculated as per SCRR, 1957) (VIII) As a % of (A+B+C2)	11.04	11.04
Number of Voting	Rights held in each class of securities (IX)	
Class eg: X	8889000	8889000
Class eg:y		
Total	8889000	8889000
Total as a % of Total Voting rights	11.04	11.04
No. Of Shares Underlying Outstanding convertible securities (X)		
No. of Shares Underlying Outstanding Warrants (Xi)		
No. Of Shares Underlying Outstanding convertible securities and No. Of Warrants (Xi) (a)		
Shareholding , as a % assuming full conversion of convertible securities (as a percentage of diluted share capital) (XI)= (VII)+(X) As a % of (A+B+C2)	11.04	11.04
Number of Locked	in shares (XII)	
No. (a)		
As a % of total Shares held (b)		
Number of Shares	pledged or otherwise encumbered (XIII)	
No. (a)		
As a % of total Shares held (b)		
Number of equity shares held in dematerialized form (XIV)	8889000	8889000




Reason for not providing PAN						
	Reason for not providing PAN					
	Shareholder type	Promoter Group				

	Individuals (NonResident Individuals/ Foreign Individuals)							
Searial No.	1	2	3					
Name of the Shareholders (I)	GURMUKH SINGH THAKRAL	NARINDER KAUR	MANBEEN KAUR	Click here to go back				
PAN (II)	АFCPT9904К	AFBPT1742C	AFBPT1741B	Total				
No. of fully paid up equity shares held (IV)	1450000	360000	153300	1963300				
No. Of Partly paid- up equity shares held (V)								
No. Of shares underlying Depository Receipts (VI)								
Total nos. shares held (VII) = (IV)+ (V)+ (VI)	1450000	360000	153300	1963300				
Shareholding as a % of total no. of shares (calculated as per SCRR, 1957) (VIII) As a % of (A+B+C2)	1.8	0.45	0.19	2.44				
Number of Voting	Rights held in each class of securities (IX)						
Class eg: X	1450000	360000	153300	1963300				
Class eg:y								
Total	1450000	360000	153300	1963300				
Total as a % of Total Voting rights	1.8	0.45	0.19	2.44				
No. Of Shares Underlying Outstanding convertible securities (X)								
No. of Shares Underlying Outstanding Warrants (Xi)								
No. Of Shares Underlying Outstanding convertible securities and No.								

Of Warrants (Xi) (a)				
Shareholding , as a % assuming full conversion of convertible securities (as a percentage of diluted share capital) (XI)= (VII)+(X) As a % of (A+B+C2)	1.8	0.45	0.19	2.44
Number of Locked	in shares (XII)			
No. (a)				
As a % of total Shares held (b)				
Number of Shares	pledged or otherwise encumbered (XIII)			
No. (a)				
As a % of total Shares held (b)				
Number of equity shares held in dematerialized form (XIV)	1450000	360000	153300	1963300
Reason for not prov	viding PAN			
Reason for not providing PAN				
Shareholder type	Promoter	Promoter	Promoter	

	Any Other (specify)						
Searial No.	3						
Category	Bodies Corporate	Bodies Corporate	Bodies Corporate				
Name of the Shareholders (I)	THAKRAL BROTHERS (PRIVATE) LIMITED	THAKRAL HOLDINGS (MAURITIUS) LIMITED	M/S VALENTINO FASHION GROUP S.P.A	Click here to go back			
PAN (II)	AADCT6141R	AACCT5182F		Total			
No. of the Shareholders (I)	1	1	1	3			
No. of fully paid up equity shares held (IV)	22800000	18350000	7819800	48969800			
No. Of Partly paid- up equity shares held (V)							
No. Of shares underlying Depository Receipts (VI)							

Total nos. shares held (VII) = (IV)+ (V)+ (VI)	22800000	18350000	7819800	48969800
Shareholding as a % of total no. of shares (calculated as per SCRR, 1957) (VIII) As a % of (A+B+C2)	28.32	22.8	9.71	60.83
Number of Voting	Rights held in each class of securit	ies (IX)		
Class eg: X	22800000	18350000	7819800	48969800
Class eg:y				
Total	22800000	18350000	7819800	48969800
Total as a % of Total Voting rights	28.32	22.8	9.71	60.83
No. Of Shares Underlying Outstanding convertible securities (X)				
No. of Shares Underlying Outstanding Warrants (Xi)				
No. Of Shares Underlying Outstanding convertible securities and No. Of Warrants (Xi) (a)				
Shareholding , as a % assuming full conversion of convertible securities (as a percentage of diluted share capital) (XI)= (VII)+(X) As a % of (A+B+C2)	28.32	22.8	9.71	60.83
Number of Locked	in shares (XII)			
No. (a)				
As a % of total Shares held (b)				0
Number of Shares	pledged or otherwise encumbered ((XIII)		
No. (a)				
As a % of total Shares held (b)				0
Number of equity shares held in dematerialized form (XIV)	22800000	18350000	0	41150000



Reason for not prov	Reason for not providing PAN					
Reason for not providing PAN			Textual Information(1)			
Shareholder type	Promoter Group	Promoter Group	Promoter Group			

	Text Block
Textual Information(1)	M/S VALENTINO FASHION GROUP S.P.A. ITALY is a Technological promoter of the Company. We have mailed it, to get to know its PAN, so we may comply our statutory compliances but till date we didn't receive any response in this regard.

	Any Other (specify)					
Searial No.	1	2	3	4	5	
Category	Bodies Corporate	Non-Resident Indian (NRI)	HUF	Trusts	Clearing Members	
Category / More than 1 percentage	Category	Category	Category	More than 1 percentage of shareholding	Category	
Name of the Shareholders (I)				STRESSED ASSETS STABILIZATION FUND		Click here to g back
PAN (II)				AAETS8709G		Total
No. of the Shareholders (I)	86	40	220	1	6	352
No. of fully paid up equity shares held (IV)	1285619	2236064	1099257	2500000	47780	4668720
No. Of Partly paid- up equity shares held (V)						
No. Of shares underlying Depository Receipts (VI)						
Total nos. shares held (VII) = (IV)+ (V)+ (VI)	1285619	2236064	1099257	2500000	47780	4668720
Shareholding as a % of total no. of shares (calculated as per SCRR, 1957) (VIII) As a % of (A+B+C2)	1.6	2.78	1.37	3.11	0.06	5.81
Number of Voting Rights held in each class of securities (IX)					•	·
Class eg: X	1285619	2236064	1099257	2500000	47780	4668720
Class eg:y						
Total	1285619	2236064	1099257	2500000	47780	4668720



Total wong of band standing1.62.781.373.110.065.81No, OF Marce banden standingImage: Standing							
Underlying outstanding convertible securities (X)Image: securities (X)Image: sec		1.6	2.78	1.37	3.11	0.06	5.81
Underlying Outstanding Warrants (Xi)Image: securities and No. Of Warrants (Xi)Image: securities and No. Of No.Image: securities and	Underlying Outstanding convertible						
Underlying Outstanding convertible securities and No. Of Warrants (Xi) (a)Image: securities and No. Of Warrants (Xi)Image: securities and No. Of Warrants (Xi)Image: securities and No. 	Underlying Outstanding						
% assuming full conversion of convertibles (as a percentage of 	Underlying Outstanding convertible securities and No. Of Warrants (Xi)						
No. (a)Image: Constraint of the state of the	% assuming full conversion of convertible securities (as a percentage of diluted share capital) (XI)= (VII)+(X) As a %	1.6	2.78	1.37	3.11	0.06	5.81
As a % of total Shares held (b)Image: Constraint of the		in shares (XII)	F				
Shares held (b)Image: Constraint of the state of the stat							
shares held in dematerialized form (XIV)1263719193606410992572500000477804346820Reason for not providing PANReason for not							
Reason for not	shares held in dematerialized	1263719	1936064	1099257	2500000	47780	4346820
	Reason for not providing PAN						

Sr. No.Details of the SBODetails of the registered ownerDetails of holding/ exercise of right of the SBO in the reporting company, whether direct or indirect*:Date of creation / acquisition of significant beneficial interestNamePAN Passport No. in case of a foreign nationalNationalityNationality (Applicable in case of Any other is selected)NamePAN Passport No. in case of a foreign nationalNationality(Applicable in case of Any other is selected)NamePAN Passport No. in case of a foreign nationalNationality(Applicable in case of Any other is selected)Whether by virtue of:SharesVoting rightsRights on distributable dividend or any other distributionExercise of controlExercise of significant influence

